







Contents

Drawer cabinets Standard configuration Custom configuration - instru Custom configuration		13–22	I 5	1 7	19	
Workbenches Standard configuration Custom configuration - instructions Custom configuration	Drawer partition material - plastic partition Drawer partition material - metal partition	23–36	25	27	29	
Ergonomic work ESD ERGO 400 workplace ESD ERGO 240 workplace ESD ERGO accessories Suspension program	places	37–52	3 9	45	49	
Electrical access Electric strips Extension supplies Lighting	ories	53–60	55	1 57	59	
Workshop cabin Standard configuration Custom configuration - instru Custom configuration Plastic boxes		61–68	63	66	67	ĺ









The POLAK CZ company is a purely Czech manufacturer of WORKSHOP FURNITURE and PREFABRICATED HALLS. Modern manufacturing premises built according to the latest requirements for flexibility and efficiency of manufacture ensure the maximum quality of our products. The quality of this brand is guaranteed by robotization and the up-to-date technologies used. The company takes pride in its role as one of the leading Czech industrial companies in the area of workshop furniture manufacture. Each product of the POLAK trade mark emerges from modern manufacturing premises built with respect to environmental protection.



exactly for you





Complete customer service and technical advice are naturally part of the support we provide to users of our furniture, which is easily available thanks to our extensive sales network. We will be glad to prove to you that our products will be of assistance in your work.



POLAK workshop furniture

- represents a system which will enable you to grow, promptly and effectively respond to instantaneous operational needs, and create combinations based on a modular concept
- represents high utility value, modern and user-friendly design
- represents quality and long service life
- represents the continuous activity of our design team in the process of innovation and development

The POLAK trademark

- is here for your workshop or plant. It will bring order to your operations and storage, and streamline your work
- is here to help professionals in their everyday work via products that come in a wide range of types and versions
- is here for every professional who places stress on working environment quality and who needs to select a system that includes many sizes of bodies, drawers, cabinets, storage systems and colours

Electronic locks of drawer cabinets

The electronic locks designed for direct access to drawer cabinets without a key are developed and manufactured by the POLAK company. The plastic components of the locks are not ESD conductive. Power supply is ensured by common 4 x AA batteries. The service life of the recommended batteries is up to 50,000 locking cycles. Optical indication of discharged batteries. For detailed instructions, see www.smfu.eu.





Code lock

These electronic locks for unlocking drawer cabinets by means of a numeric code are equipped with a full-fledged keyboard with capacitive control. Unlocking by a five-character custom code and subsequent rotation of the knob. Locking by returning the knob to the original position. User comfort supported by visual and sound indication.

Every lock enables up to 5 predefined codes to be saved = up to 5 users of a single lock.

The manufacturer's general code

The user master code is preset by the manufacturer; the user can change this master code.

Chip lock

These electronic locks for unlocking by means of wireless technology are equipped with an integrated RFID chip, light and sound indication. The lock can be unlocked by merely placing the chip with subsequent rotation of the knob. It is locked by returning the knob to the original position. The user can preset up to 5 chips. Cannot be unlocked by a code. The chip lock delivery includes one chip.

Order number CHIP

Key locking

By default, all products of workshop furniture and clothes lockers are equipped with cylindrical locks; each lock is delivered with two keys.





Individual keys

ES

The work benches and/or drawer cabinets are delivered with a single key system, with which you can unlock even several locks in the same product. However, you have a separate key for every product.

General key

Two-point locking

All double-wing doors are equipped with the original POLAK two-point locking system. All parts are made of high-strength plastic with glass content, providing quiet locking and opening of the door.

The plastic lock body is not ESD conductive.

Micro USB connector Emergency unlocking if the batteries are flat.

LED diode Green and red flashing indicates correctly entered values and warns of flat batteries.

Numeric codina Capacitive control of the numeric keyboard, sound indication.

Up to 5 chips can be preset for unlocking.

Chip reader





Common key

Optionally, the original lock design can enable you to open several locks in various workshop furniture products with a single master key. Thus, a worker can unlock a work cabinet, mobile container and drawer cabinet with a single key.





Single-point locking

The original POLAK plastic handle is a necessary part of every lock with a single-point latch. The single-point locked door is equipped with a spring arrest mechanism to prevent selfopening of the door in the unlocked state. The plastic lock body is not ESD conductive.

ESD (electrostatic discharge) is an abbreviation for the electrostatic discharge which occurs between two objects with different electric potential

In technology, it is primarily a problem of electronic components, and of integrated circuits in particular, in which the circuit can be destroyed even in an imperceptible moment by merely touching another object with a different potential, which for the integrated circuits may also be a person.

 Electrostatic discharge can cause unnoticeable damage to electronic components, which can result in product faults and subsequent losses or high costs. For protection against electrostatic discharge, we manufacture workshop furniture and other products generally designated with the ESD abbreviation.

In cooperation with the SMtronic s.r.o., company, the ESD POLAK program offers complex customer service, guaranteed professional services and the delivery of top products.

We of

(+)

 $(\mathbf{+})$

We can ensure professional consultancy, ESD design of dedicated areas, analysis of materials in conformity with ESD standards, certification and measuring of EPA workplaces.



EPA workplaces

EPA workplaces

The abbreviation EPA (electrostatic discharge protected area) designates workplaces which are permanently safe for handling components sensitive to static electricity.

They are composed of ESD (antistatic) components which maintain electrostatic fields and voltages at a negligibly low level, thus eliminating the risk of damage to these components.

According to the work characteristics and required degree of protection, the workplace can be conceived on the basis of the below indicated variants. Unconditionally, however, the EPA area must have clearly defined boundaries so that it is evident when one enters the safe zone and when one leaves it.

Variants of EPA workplaces

Variant 1

ESD workbench pad synthetic rubber, resistant to solder and heat, all-volume conductivity

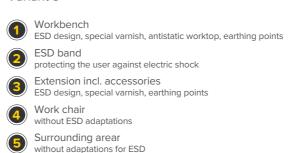
ESD band protecting the user against electric shock

Workbench (3) without ESD adaptations

Work chair 4 without ESD adaptations

Surrounding area without adaptations for ESD

Variant 3



Variant 4

 $(\mathbf{3})$



Mobile frame

ESD design, special varnish, earthing points, conductive castors



 $(\mathbf{1})$

2

 $(\mathbf{3})$

Variant 2

ESD band

Workbench

Work chair

ESD design

Surrounding area $(\mathbf{5})$ without adaptations for ESD

ESD pad under workplace synthetic rubber, slip-resistant, all-volume conductivity

protecting the user against electric shock







 $(\mathbf{6})$

Work chair ESD design Surrounding area adapted for ESD Workshop furniture ESD design, special varnish, earthing points, conductive castors

ESD workshop furniture





RAL 1028 and 7016 colour scheme – anti-static varnish, equipped with earthing points, conductive castors, various design variants offered, including accessories

Drawer cabinets



ESD drawer cabinets

with an antistatic rubber pad.

61340-5-1 (IEC 61340-5-1:2016) standard.

The antistatic drawer cabinets are based on the wide program of POLAK workshop drawer cabinets and offer a

series of eight ground plans. In the ESD variant, metal parts

are provided with antistatic powder coating and earthing

partition system includes metal partition, ESD plastic cards

and troughs. If necessary, drawer bottoms can be provided

points. Tiny plastic parts, such as lock bodies, handles,

plugs and labels, are not ESD conductive. The drawer

Drawer cabinets fulfil the requirements of the ČSN EN

ESD workbenches

ESD ergonomic workplaces

Standard configuration

Height 390 mm

Height 990 mm

Order number	
ZA99-5ESD	cylir
ZA99-5CESD	code
ZA99-5FESD	chip
Size 578 x 600 x 990 8 drawers) mm

						b
100	_			-		
	_	_	_	-	-	
112	-					
	_	_	-	-	_	
	-					
	-	-	-	-	_	
	_	_	-	_	_	
					_	
		_	-	-		
	_			_	_	
		-	-		-	1
	_	_			_	
		-		_	-	1

Order number ZA84-5ESD cylindrid ZA84-5CESD code loc ZA84-5FESD chip loc Size 578 x 600 x 840 mm 7 drawers 🛔 82 kg



Basic colour scheme

Unless a required colour is specified in the order, the colour scheme of RAL 7016 for the housing and RAL 1028 for the drawers (door) is used. The colour scheme can only be changed in the combination of RAL 7016 and RAL 1028.

ESD colour scheme

plastic drawer partition

plastic components

with antistatic paint

accessories

antistatic treatment

 $(\mathbf{1})$

3

(4)

(5)

shelf

Products are provided with antistatic RAL 7016 and RAL 1028 paints, which can be mutually combined.

Made from antistatic plastic (dissipative); choose a suitable variant on page 31

Tiny plastic parts, such as lock bodies, handles, labels and plugs, are not ESD conductive

Within the ESD program, shelves are provided

The drawer cabinet is equipped with earthing points and interconnected components to ensure conductivity

The drawer cabinets can be equipped with a wide variety of accessories, such as a base facilitating handling

100 E 200 E


Order number	Locking
ZA39-2ESD	cylindrical lock
ZA39-2CESD	code lock
ZA39-2FESD	chip lock

ZA39-2ESD	cylindrical lock	ZA99-
ZA39-2CESD	code lock	ZA99-
ZA39-2FESD	chip lock	ZA99-
Size 578 x 600 x 390 2 drawers 1 34 kg) mm	Size 578 x 8 drawers 8 94 kg









Size 578 x 600 x 840 mm 2 drawers, door, 1 shelf

Mobile containers







Order number ZAM59-1ESD cylindr

Size 578 x 600 x 785 mm rubber pad, 3 drawers 2 castors KN 100 mm 2 castors KNOB 100 mm 🛔 60 kg

4	
	6

Custom configuration

URNITURE www.smfu.eu

2 drawers 🛔 34 kg

Height 840 mm

ZA84-2ESD cylindrical lock

🛔 48 kg



100 E 100 E 100 E

Order number	Locking
ZAM39-1ESD	cylindrical lock

Size 578 x 600 x 785 mm rubber pad, 3 drawers 2 castors KN 100 mm 2 castors KNOB 100 mm 🛔 53 kg



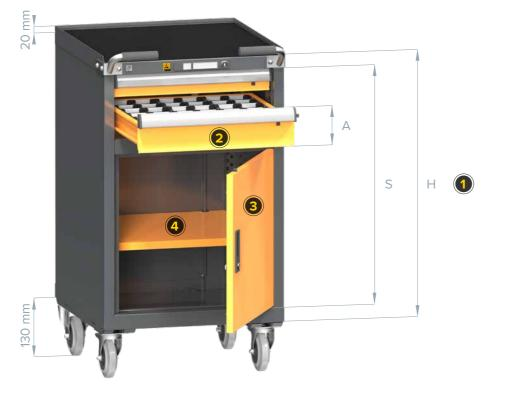
Height 1215 mm

75 E 75 E 75 E 100 E 100 E 125 E 150 E 200 E		75 E 75 E 75 E 100 E 100 E 100 E 100 E 100 E 150 E 150 E 200 E
Locking	Order number	Locking
cylindrical lock	ZA120-5ESD	cylindrical lock
code lock chip lock	ZA120-5CESD ZA120-5FESD	code lock chip lock
) mm	Size 578 x 600 x 121 10 drawers ▲ 116 kg	
75 E 75 E 100 E 100 E 125 E 125 E 150 E		75 E 100 E 125 E 200 E 250 E
Locking	Order number	Locking
cylindrical lock	ZA84-6ESD	cylindrical lock
code lock	ZA84-6CESD	code lock
chip lock	ZA84-6FESD	chip lock
) mm	Size 578 x 600 x 840 5 drawers ▲ 69 kg	, mm
75 E 125 E 300 E		75 E 75 E 100 E 250 E
Locking	Order number	Locking
cylindrical lock	ZAM59-2ESD	cylindrical lock
5 mm rs n mm	Size 578 x 600 x 785 rubber pad, 4 drawer 2 castors KN 100 mm 2 castors KNOB 100 a 64 kg	rs N

Custom configuration

How to assemble your own drawer cabinet configuration

- Select the size of the drawer cabinet housing.
- Select the number of drawers so that the total of the drawer front (or door) heights A equals the housing clearance height S.
- Select the colour of the housing and drawers (RAL 7016 and RAL 1028 selectable)
- Select accessories.
- · Select the drawer partition.



① Dimensions of the drawer cabinet housing

Choose a suitable housing size according to your needs. The offer includes 8 ground plans, each of them in 8 heights. Dimension H = total height of the housing Dimension S = housing clearance height

Housing heights:

Locking

By default, the housing is equipped with a cylindrical lock. You can choose a code lock (order number + "C") or chip lock (order number + "F"). In this case, remember to add the pertinent letter after the order code of the selected housing.

> Dimension S 100 *

> > 300

500

600

650

750

900

1125

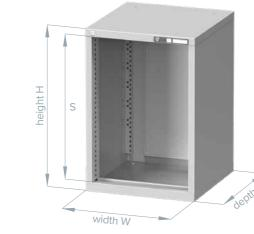
1325



If a housing with a code or chip lock is ordered, this housing can only be equipped with drawers – the housing cannot be combined with doors.

Housing ground plans:

Туре	W x D mm	Dim
ZA 27 x 27D	578 x 600	
ZB 36 x 36D	731 x 753	
ZC 45 x 27D	1037 x 600	
ZD 36 x 27D	731 x 600	
ZE 27 x 36D	578 x 753	
ZL 19 x 27D	442 x 600	
ZP 36 x 19D	731 x 464	
ZR 45 x 19D	884 x 464	



 * The 190mm housing height is only available for the ZA 27 x 27D ground plan and is intended for hanging under the workbench

2 Drawers


Select the composition of drawers / doors for the drawer cabinet. The housing clearance height S must be equal to the sum total of faces A of the selected drawers, or doors. We recommend you subtract the face heights A one by one from the value S. The drawer dimension designated C defines the side height, which is important for selection of the metal drawer partition.

7 drawer heights are available for all of the offered housings. Within the ESD program, drawers are only available with partial extension. It is a quality mechanism on ball bearings with a loading capacity of 70 kg and 88% extension.

Drawer safety catch (order number + "P")

Safety element preventing self-opening of the drawer. It is included in mobile products by default. In the case of your own drawer cabinet configuration, enter the letter "P" after the order number of the selected drawer.

Drawer heights:



Ooor / door with sill

If you choose a cabinet with doors only, the housing clearance height dimension S must be equal to the door height. If drawers are combined with doors, the housing clearance height dimension S must be equal to the door with sill height plus the sum total of the selected drawer faces A. For combination with drawers, always use the door with a sill; the door without a sill cannot be combined with drawers.

The offer includes doors or doors with a sill of 4 heights. For wide housings, the doors are supplied in the hinged-door design.

4 Accessories

Internal shelf



Loading capacity: 50 kg; height-adjustable by 50 mm thanks to perforations. Provided with ESD RAL 7016 or RAL 1028 paint.



Elevated edge

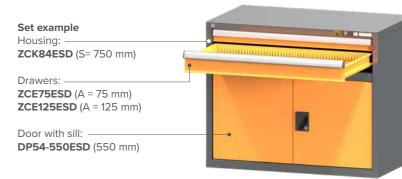
Three-sided sheet edge, 20mm height, with freely laid rubber pad. Cannot be ordered additionally.

Set for mobile containers



elevated sheet edge with rubber pad, 1 pair of handles, 2 castors ø 100 mm, 2 castors with brake ø 100 mm. For safety reasons, the set cannot be fixed to the ZP and ZR housings. Cannot be ordered additionally; we recommend that the drawers be equipped with a safety catch.







Tiny plastic parts, such as lock bodies, handles, labels and plugs, are not ESD conductive.



Base Height: 100 mm, 2 detachable faces included.



Drawer partition - boxes

Manufactured in ground plan dimensions of 150 x 150 mm and three heights from antistatic plastic (ABS dissipative).



For a suitable metal partition of drawers, see page 35.

Drawer partition - troughs

Manufactured in ground plan dimensions of 150 x 150 mm and three widths from antistatic plastic (ABS dissipative).

ESD workbenches

ESD ergonomic workplaces



ESI	D shelf	ESD ele	vated edge	mobile	set for containers	E:	SD base	partitio	drawer on – boxes		drawer n — troughs
W x D mm	Order number	W x D mm	Order number	Total height of the drawer cabinet mm	Order number	Height mm	Order number	Min. height of drawer face mm	Order number	Trough width mm	Order number
				775				75	2727PK25ESD	70	2727PU2ESD
564 x 485	VP2727ESD	578 X 600	ZH2727ESD	875 925 1025	MK2727ESD	100	SO2727ESD	75	2727PK50ESD	45	2727PU3ESD
				1175 1400 1600				100	2727PK75ESD	33	2727PU4ESD
W x D mm	Order number	W x D mm	Order number	Total height of the drawer cabinet mm	Order number	Height mm	Order number	Min. height of drawer face mm	Order number	Trough width mm	Order number
				775				75	3636PK25ESD	70	3636PU2ESD
717 x 638	VP3636ESD	731 x 753	ZH3636ESD	875 925 1025	MK3636ESD	100	SO3636ESD	75	3636PK50ESD	45	3636PU3ESD
				1175 1400 1600				100	3636PK75ESD	33	3636PU4ESD
W x D mm	Order number	W x D mm	Order number	Total height of the drawer cabinet mm	Order number	Height mm	Order number	Min. height of drawer face mm	Order number	Trough width mm	Order number
				775				75	5427PK25ESD	70	5427PU2ESD
1023 x 485	VP5427ESD	1037 x 600	ZH5427ESD	875 925 1025	MK5427ESD	100	SO5427ESD	75	5427PK50ESD	45	5427PU3ESD
				1175 1400 1600				100	5427PK75ESD	33	5427PU4ESD
W x D mm	Order number	W x D mm	Order number	Total height of the drawer cabinet mm	Order number	Height mm	Order number	Min. height of drawer face mm	Order number	Trough width mm	Order number
				775				75	3627PK25ESD	70	3627PU2ESD
717 x 485	VP3627ESD	731 x 600	ZH3627ESD	875 925 1025	MK3627ESD	100	SO3627ESD	75	3627PK50ESD	45	3627PU3ESD
				1175 1400 1600				100	3627PK75ESD	33	3627PU4ESD

-1-1-5-1	1=
and a second	C. M



Chip lock (code + F) If you choose chip lock-ing, add the letter "F" after the order number of the selected housing.



Code lock (code + C) If you choose code lock-ing, add the letter "C" after the order number of the selected housing.



	ESD housing				ESD drawers			ESD door		SD door vith sill
ZA 27 × 27D	S mm	H mm	Order number	A mm	C mm	Order number	Height mm	Order number	Height mm	Order number
	100	190	ZAK19ESD	75	50	ZAE75ESD	500		500	DP27-550ESD
	300	390	ZAK39ESD	100	75	ZAE100ESD	500	D27-500ESD	+ 50 sill	DP27-550ESD
	500	590	ZAK59ESD	125	75	ZAE125ESD	600		600	
S H	600	690	ZAK69ESD ZAK74ESD				000	D27-600ESD	+ 50 sill	DP27-650ESD
	650 750	740 840	ZAK74ESD ZAK84ESD	150	125	ZAE150ESD	(50		650	DD27 70055D
°% 578	900	990	ZAK99ESD	200	175	ZAE200ESD	650	D27-650ESD	+ 50 sill	DP27-700ESD
578	1125	1215	ZAK120ESD	250	175	ZAE250ESD			750	
	1325	1415	ZAK140ESD	300	275	ZAE300ESD	750	D27-750ESD	+ 50 sill	DP27-800ESD
ZB 36 x 36D	S mm	H mm	Order number	A mm	C mm	Order number	Height mm	Order number	Height mm	Order number
	100	190		75	50	ZBE75ESD	500	D36-500ESD	500	DP36-550ESD
	300	390	ZBK39ESD	100	75	ZBE100ESD	500	D30-200E2D	+ 50 sill	DP30-330E3D
-33 731	500	590	ZBK59ESD	125	75	ZBE125ESD	600	D36-600ESD	600	DP36-650ESD
	600 650	690 740	ZBK69ESD ZBK74ESD	150	125	ZBE150ESD	000	D30 000E3D	+ 50 sill	DI 30 03023D
	750	840	ZBK84ESD	200	175	ZBE200ESD	650	D36-650ESD	650	DP36-700ESD
	900	990	ZBK99ESD				050		+ 50 sill	51 50 7 00205
	1125	1215	ZBK120ESD	250	175	ZBE250ESD	750	D36-750ESD	750	DP36-800ESD
	1325	1415	ZBK140ESD	300	275	ZBE300ESD	,50	050 750250	+ 50 sill	
ZC 54 x 27D	S mm	H mm	Order number	A mm	C mm	Order number	Height mm	Order number	Height mm	Order number
	100	190		75	50	ZCE75ESD	500	D54-500ESD	500	DP54-550ESD
	300	390	ZCK39ESD	100	75	ZCE100ESD	000	DJ4 300E3D	+ 50 sill	01 91 990230
	500	590	ZCK59ESD	125	75	ZCE125ESD	600	D54-600ESD	600	DP54-650ESD
SН	600 650	690 740	ZCK69ESD ZCK74ESD	150	125	ZCE150ESD	000	000230	+ 50 sill	51 51 050255
	750	840	ZCK84ESD	200	175	ZCE200ESD	650	D54-650ESD	650	DP54-700ESD
	900	990	ZCK99ESD				050		+ 50 sill	51 51 7 00205
°°°° 1037	1125	1215	ZCK120ESD	250	175	ZCE250ESD	750	D54-750ESD	750	DP54-800ESD
	1325	1415	ZCK140ESD	300	275	ZCE300ESD	, 50	001700200	+ 50 sill	
ZD 36 x 27D	S mm	H mm	Order number	A mm	C mm	Order number	Height mm	Order number	Height mm	Order number
	100	190		75	50	ZDE75ESD	500	D36-500ESD	500	DP36-550ESD
	300	390	ZDK39ESD	100	75	ZDE100ESD	500	050 500250	+ 50 sill	01 30 330230
	500	590	ZDK59ESD	125	75	ZDE125ESD	600	D36-600ESD	600	DP36-650ESD
S H	600 650	690 740	ZDK69ESD ZDK74ESD	150	125	ZDE150ESD	000	230-000E3D	+ 50 sill	DI 30-030E3D
	750	740 840	ZDK74ESD ZDK84ESD				6E0	D36-650ESD	650	
	900	990	ZDK99ESD	200	175	ZDE200ESD	650	030-020E2D	+ 50 sill	DP36-700ESD
°00 731	1125	1215	ZDK120ESD	250	175	ZDE250ESD	750	D20 750505	750	
	1325	1415	ZDK140ESD	300	275	ZDE300ESD	750	D36-750ESD	+ 50 sill	DP36-800ESD









ESD workbenches

ESD ergonomic workplaces

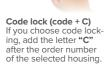


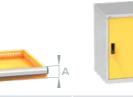
ES	D shelf	ESD ele	vated edge		set for containers
W x D mm	Order number	W x D mm	Order number	Total height of the drawer cabinet mm	Order number
564 x 638	VP2736ESD	578 X 753	ZH2736ESD	775 875 925 1025 1175 1400 1600	MK2736ESD
W x D mm	Order number	W x D mm	Order number	Total height of the drawer cabinet mm	Order number
428 x 485	VP1927ESD	442 x 600	ZH1927ESD	775 875 925 1025 1175 1400 1600	MK1927ESD
W x D mm	Order number	W x D mm	Order number	Total height of the drawer cabinet mm	Order number
717 x 349	VP3619ESD	731 x 464	ZH3619ESD		
W x D mm	Order number	W x D mm	Order number	Total height of the drawer cabinet mm	Order number
870 x 349	VP4519ESD	884 x 464	ZH4519ESD		

	The second second
-	
	2 M
	14



Chip lock (code + F) If you choose chip lock-ing, add the letter **"F**" after the order number of the selected housing.



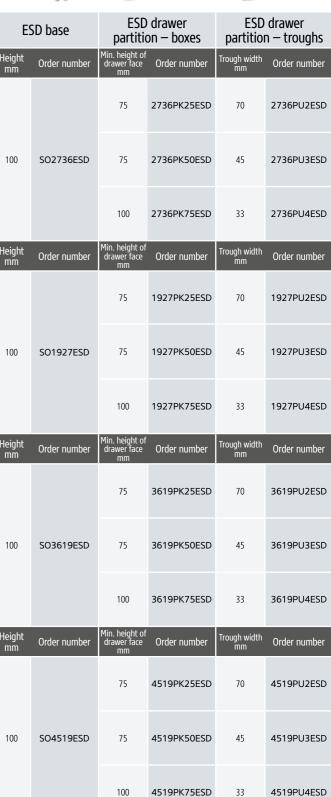


		ESD ho	using		ESD dr	awers	E:	SD door		SD door vith sill
ZE 27 x 36D	S mm	H mm	Order number	A mm	C mm	Order number	Height mm	Order number	Height mm	Order number
	100	190		75	50	ZEE75ESD			500	
	300	390	ZEK39ESD	100	75	ZEE100ESD	500	D27-500ESD	+ 50 sill	DP27-550ESD
	500	590	ZEK59ESD						600	
S H	600	690	ZEK69ESD	125	75	ZEE125ESD	600	D27-600ESD	+ 50 sill	DP27-650ESD
	650	740	ZEK74ESD	150	125	ZEE150ESD			650	
	750	840	ZEK84ESD	200	175	ZEE200ESD	650	D27-650ESD	650 + 50 sill	DP27-700ESD
کی 578	900	990	ZEK99ESD	250	175	ZEE250ESD				
	1125 1325	1215 1415	ZEK120ESD ZEK140ESD	300	275	ZEE300ESD	750	D27-750ESD	750 + 50 sill	DP27-800ESD
	1325 S	H	_	A	С		Height		Height	
ZL 19 x 27D	mm	mm	Order number	mm	mm	Order number	mm	Order number	mm	Order number
	100	190		75	50	ZLE75ESD	500	D19-500ESD	500	DP19-550ESD
20 127 12	300	390	ZLK39ESD	100	75	ZLE100ESD	000	D13-200E3D	+ 50 sill	DF13-330E3D
	500	590	ZLK59ESD	125	75	ZLE125ESD	600	D19-600ESD	600	DP19-650ESD
S H	600 650	690 740	ZLK69ESD ZLK74ESD		125		000	D19-000L3D	+ 50 sill	DF19-030L3D
	750	840	ZLK74E3D ZLK84ESD	150		ZLE150ESD	(50		650	
	900	990	ZLK99ESD	200	175	ZLE200ESD	650	D19-650ESD	+ 50 sill	DP19-700ESD
°°° 442	1125	1215	ZLK120ESD	250	175	ZLE250ESD			750	
	1325	1415	ZLK140ESD	300	275	ZLE300ESD	750	D19-750ESD	+ 50 sill	DP19-800ESD
ZP 36 x 19D	S mm	H mm	Order number	A mm	C mm	Order number	Height mm	Order number	Height mm	Order number
	100	190		75	50	ZPE75ESD	F00		500	
	300	390	ZPK39ESD	100	75	ZPE100ESD	500	D36-500ESD	+ 50 sill	DP36-550ESD
	500	590	ZPK59ESD	125	75	ZPE125ESD			600	
	600	690	ZPK69ESD				600	D36-600ESD	+ 50 sill	DP36-650ESD
S H	650	740	ZPK74ESD	150	125	ZPE150ESD			650	
	750	840	ZPK84ESD	200	175	ZPE200ESD	650	D36-650ESD	+ 50 sill	DP36-700ESD
8 731	900 1125	990 1215	ZPK99ESD ZPK120ESD	250	175	ZPE250ESD			750	
751	1325	1415	ZPK140ESD	300	275	ZPE300ESD	750	D36-750ESD	750 + 50 sill	DP36-800ESD
ZR 45 x 19D	S mm	H mm	Order number	A mm	C mm	Order number	Height mm	Order number	Height mm	Order number
	100	190		75	50	ZRE75ESD			500	
	300	390	ZRK39ESD	100	75	ZRE100ESD	500	D45-500ESD	+ 50 sill	DP45-550ESD
	500	590	ZRK59ESD						600	
	600	690	ZRK69ESD	125	75	ZRE125ESD	600	D45-600ESD	600 + 50 sill	DP45-650ESD
S H	650	740	ZRK74ESD	150	125	ZRE150ESD			650	
	750	840	ZRK84ESD	200	175	ZRE200ESD	650	D45-650ESD	650 + 50 sill	DP45-700ESD
ROX 084	900	990	ZRK99ESD	250	175	ZRE250ESD				
884	1125	1215	ZRK120ESD	300	275	ZRE300ESD	750	D45-750ESD	750 + 50 sill	DP45-800ESD
	1325	1415	ZRK140ESD	500	215	ZRESUUESD				











ESD workbenches

The ESD KOMBI workbenches are a suitable variant for the creation of antistatic workplaces in which no change in the worktop height is required. The working height of the workbenches is 880 mm in all offered combinations. According to the workplace requirements, the antistatic worktop with conductive core can be located on simple feet, drawer cabinets or a combination of the two. The worktop is equipped with an earthing terminal with protective resistance to connect the band. Metal parts are treated with ESD paint; the individual units are equipped with earthing points. Thanks to the multifunctional extensions, you can place all tools and parts within a few square metres. The KOMBI workbenches fulfil the requirements of the ČSN EN 61340-5-1 (IEC 61340-5-1:2016) standard; tiny plastic parts, such as lock bodies, handles, plugs and labels, are not ESD conductive.



Basic colour scheme Unless a required colour is specified in the

order, the colour scheme of RAL 7016 for the housing and RAL 1028 for the drawers (door) is used. The colour scheme can only be changed in the combination of RAL 7016 and RAL 1028.

Standard configuration

Depth of worktop 685 mm

Worktop

ESD lamination 38 ESD lamination 38 ESD lamination 38 2 feet

Depth of worktop 685 mm

Worktop

ESD lamination 38 ESD lamination 38 ESD lamination 38

Depth of worktop 685 mm

Worktop

ESD lamination 38 ESD lamination 38 ESD lamination 38

Depth of worktop 685 mm

Worktop

- ESD lamination 38 ESD lamination 38 ESD lamination 38

Depth of worktop 685 mm

Worktop

ESD lamination 38 ESD lamination 38 ESD lamination 38

.... ::::: 2 -(5)

made from antistatic plastic (dissipative); choose a suitable variant on page 68 plastic components

paint, which can be mutually combined

iny plastic parts, such as lock bodies, handles, labels and plugs, are not ESD conductive

products are provided with antistatic RAL 7016 and RAL 1028



antistatic treatment the drawer cabinet is provided with earthing points and interconnected components to ensure conductivity

ESD colour scheme

plastic boxes

workbench









URNITURE

Drawer partition material

Drawer partition material





	Order number	W mm	H mm	kg	a kg
8 mm	AL4715ESD	1500	880	190	52
8 mm	AL4720ESD	2000	880	175	64
8 mm	AL4725ESD	2500	880	160	77

	Order number	W mm	H mm	kg	a kg
8 mm	PL4715ESD	1500	880	190	67
8 mm	PL4720ESD	2000	880	175	79
8 mm	PL4725ESD	2500	880	160	93

2 feet, drawer cabinet - drawer 1x 100E

Order number	W mm	H mm	kg	a kg
BL4715ESD	1500	880	190	85
BL4720ESD	2000	880	175	97
BL4725ESD	2500	880	160	111
	BL4715ESD BL4720ESD	Order number mm BL4715ESD 1500 BL4720ESD 2000	Order number mm mm BL4715ESD 1500 880 BL4720ESD 2000 880	Order number mm mm kg BL4715ESD 1500 880 190 BL4720ESD 2000 880 175

2 feet, drawer cabinet - drawer 100E, 200E

Order number	W mm	H mm	kg	kg
IL4715ESD	1500	880	190	113
IL4720ESD	2000	880	175	125
IL4725ESD	2500	880	160	139
	IL4715ESD IL4720ESD	IL4715ESD 1500 IL4720ESD 2000	mm mm IL4715ESD 1500 880 IL4720ESD 2000 880	mm mm kg IL4715ESD 1500 880 190 IL4720ESD 2000 880 175

Foot, drawer cabinet - drawer 75E, 100E, 125E, 200E, 250E

Order number	W mm	H mm	kg	a kg
OL4715ESD	1500	880	190	176
OL4720ESD	2000	880	175	188
OL4725ESD	2500	880	160	202
	OL4715ESD OL4720ESD	Order number mm OL4715ESD 1500 OL4720ESD 2000	Order number mm mm OL4715ESD 1500 880 OL4720ESD 2000 880	order humber mm mm kg OL4715ESD 1500 880 190 OL4720ESD 2000 880 175

2 drawer cabinets - drawer 75E, 100E, 125E, 200E, 250E

3 Column extension

Custom configuration

How to assemble your own workbench configuration

• Select the workbench assembly variant.

- Select the number of drawers so that the total of the drawer
- fronts (or doors) heights A equals the housing clearance height S.
- Select the color of the assembly and drawers (RAL 7016 and RAL 1028 selectable).
- · Select the extension variant and accessories.
- Select the drawer partition or plastic boxes.

Workbench assembly

Select a suitable variant of the workbench assembly. Within the ESD program, we offer 5 assembly variants, all of them with an antistatic worktop made from grey laminate of 38mm thickness. Each variant is offered in three widths: 1500, 2000, 2500 mm. If you choose a workbench with drawer cabinet, you can find detailed instructions for custom configuration of the drawer cabinet on page 17.

Workbench assemblies:





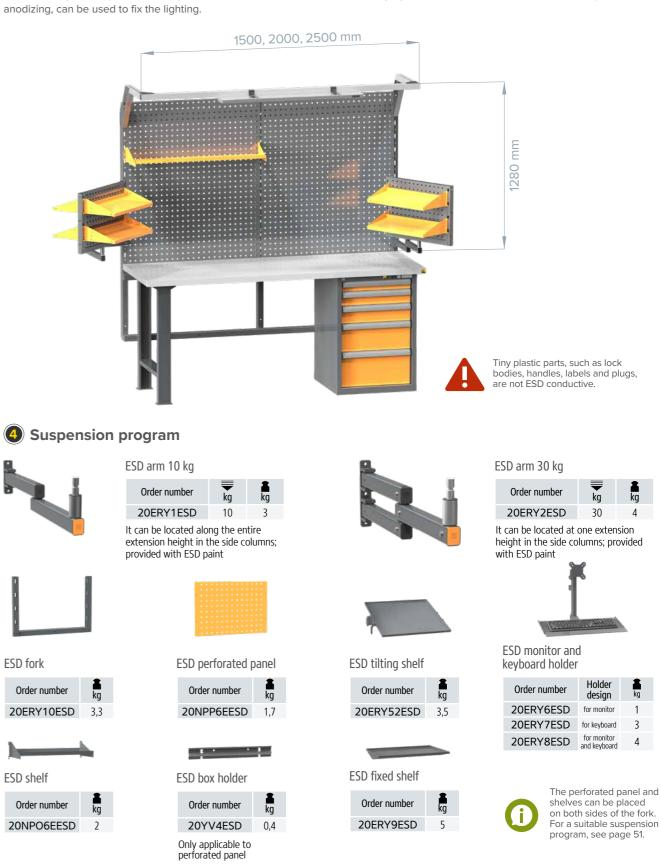
2 Cabinet extension

The cabinet extension is based on plinths in two widths (1000 and 1500 mm), on which a roller-shutter is placed. The plinth can be equipped with a perforated panel, shelf, suspension system and lighting. The cabinet has a perforated rear wall; it can also be equipped with shelves, a suspension system or boxes made from antistatic plastic.



Tiny plastic parts, such as lock bodies, handles, labels and plugs, are not ESD conductive.









Order number







Standard configuration

27

Custom configuration

Drawer partition material

Drawer partition material



The basic structural element is the column extension in three widths (1500, 2000 and 2500 mm), the grooving of which enables you to hang perforated panels with a spacing of 38 x 38 mm for fixing the suspension program. On the sides, the arm suspension system with a loading capacity of 10 or 30 kg can be fastened to the columns. The hanging arm, the profiles of which are treated by natural



ESD workbenches

ESD ergonomic workplaces



Г			-	ŢŢ						ľ
ESD (extension blinth	ESD ext	cabinet ension		ESD	shelf) KOMBI tension		extension arm
Width mm	Order number	Width mm	Order number	Depth mm	Width mm	Order number	Width mm	Order number	Width mm	Order number
				206	1000	8NPO10-1ESD				
1000	20SR5PESD	1000	20SR5ESD	206	1200	8NPO12-1ESD	1500	20NS4ESD	1500	8ALNR15ESD
				206	1500	8NPO15-1ESD				
				370	1000	8NPO10-2ESD	2000	20NS5ESD	2000	8ALNR20ESD
				370	1200	8NPO12-2ESD				
1500	20SR5P2ESD	1500	20SR6ESD	370	1500	8NPO15-2ESD	2500	20NS6ESD	2500	8ALNR25ESD
				206	600	20NPO6EESD				

ESD shelf


Order number



mm VP2727ESD 564 x 485 Varnished shelf, loading capacity: 50 kg, height-adjustable



For a suitable drawer partition, see page 31.





29

WxD



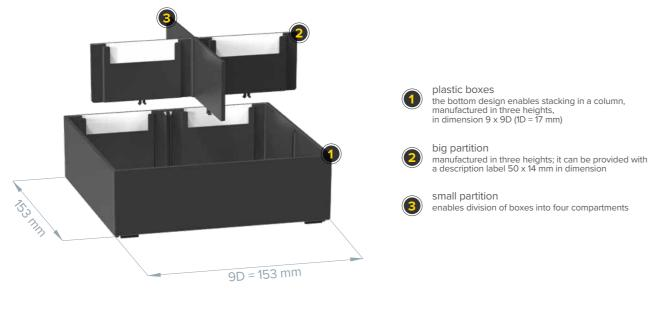
ESD solid panel / perforated panel

iber inel	Order number of perforated panel	H x W mm
SD	8NPP10ESD	380 x 1000
SD	8NPP12ESD	380 x 1200
SD	8NPP15ESD	380 x 1500
	8NPP10HESD	190 x 1000
	8NPP12HESD	190 x 1200
	8NPP15HESD	190 x 1500
	20NPP6E	380 x 600

(ABS, dissipative)

Drawer partition material – plastic boxes 9 x 9D

(ABS, dissipative)





Box

Min. height of drawer face mm	Order number	W x D x H mm
75	PK25ESD	153 x 153 x 25



Box

Min. height of drawer face mm	Order number	W x D x H mm
75	PK50ESD	153 x 153 x 47



Box

31

Min. height of drawer face mm	Order number	W x D x H mm
100	PK75ESD	153 x 153 x 72

Big partition Order number

PK75-2ESD

Order number

PK25-2ESD

Big partition

Big partition

Order number

PK50-2ESD

Small partition
Order number

PK75-1ESD



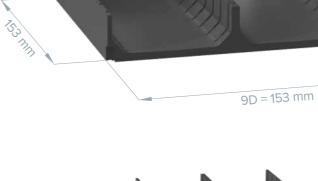
Small partition

Order number

PK25-1ESD

Order number





2-piece trough

Trough width mm	Order number	W x I m
70	PU2ESD	153 x 1



3-piece trough

Trough width mm	Order number	W x D mr
45	PU3ESD	153 x 15



4-piece trough

Trough width mm	Order number	W x [m
33	PU4ESD	153 x 1

Standard configuration

Custom configuration - instructions

Custom configuration

Drawer partition material - plastic partition

Drawer partition material



Drawer partition material – plastic troughs 9 x 9D

partition



plastic troughs the design enables interconnection; manufactured in three widths, division with partitions in a 17mm grid, in dimension $9 \times 9D$ (1D = 17 mm)

manufactured in three widths; it can be provided with a description label 29 x 12 mm in dimension



Partition

(D x H nm x 153 x 28





Partition

DхН m 153 x 28

Order number	
PU3-1ESD	



Partition

DxH nm 153 x 28 Order number PU4-1ESD

Z

z

Drawer partition material - plastic partition

Drawer sets – plastic partition (ABS, dissipative)

	1.					-		
	ESD	troughs	ESD	troughs	ESD	troughs	ESI) boxes
ZA 27 x 27D	Trough width mm	Order number	Trough width mm	Order number	Trough width mm	Order number	Min. height of drawer face mm	Order number
	70	2727PU2ESD	45	2727PU3ESD	33	2727PU4ESD	75 75 100	2727PK25ESD 2727PK50ESD 2727PK75ESD
	9 two-piece ES 18 partitions	SD troughs	9 ks three-pied 27 partitions	ce ESD troughs	9 four-piece E 36 partitions	SD troughs	9 ESD boxes 9 large partitio 18 small partitio	
							100	
	ESD	troughs	ESD	troughs	ESD	troughs	ESI) boxes
ZB 36 x 36D	Trough width mm	Order number	Trough width mm	Order number	Trough width mm	Order number	Min. height of drawer face mm	Order number
	70	3636PU2ESD	45	3636PU3ESD	33	3636PU4ESD	75	3636PK25ESD 3636PK50ESD
	16 two-piece ES 32 partitions	5D troughs	16 three-piece 48 partitions	ESD troughs	16 four-piece E 64 partitions	SD troughs	100 16 ESD boxes 16 large partitio 32 small partitio	
	ESD	troughs	ESD	troughs	ESD	troughs	ESI) boxes
ZC 54 x 27D	ESD Trough width mm	troughs Order number	ESD Trough width mm	troughs Order number	ESD Trough width mm	troughs Order number	Min. height of drawer face mm	Order number
ZC 54 x 27D	Trough width		Trough width		Trough width		Min. height of	Order pumber
ZC 54 x 27D	Trough width mm	Order number	Trough width mm	Order number	Trough width mm	Order number	Min. height of drawer face mm 75 75	Order number 5427PK25ESD 5427PK50ESD 5427PK75ESD
ZC 54 x 27D	Trough width mm 70 18 two-piece ES	Order number	Trough width mm 45 18 three-piece	Order number	Trough width mm 33 18 four-piece E	Order number	Min. height of drawer face mm 75 75 100 18 ESD boxes 18 large partitic	Order number 5427PK25ESD 5427PK50ESD 5427PK75ESD
ZC 54 x 27D	Trough width mm 70 18 two-piece ES 36 partitions	Order number	Trough width mm 45 18 three-piece 54 partitions	Order number	Trough width mm 33 18 four-piece E 72 partitions	Order number	Min. height of drawer face mm 75 75 100 18 ESD boxes 18 large partiti 36 small partiti	Order number 5427PK25ESD 5427PK50ESD 5427PK75ESD
ZC 54 x 27D ZD 36 x 27D	Trough width mm 70 18 two-piece ES 36 partitions	Order number 5427PU2ESD 5D troughs	Trough width mm 45 18 three-piece 54 partitions	Order number 5427PU3ESD ESD troughs	Trough width mm 33 18 four-piece E 72 partitions	Order number 5427PU4ESD SD troughs	Min. height of drawer face mm 75 75 100 18 ESD boxes 18 large partiti 36 small partiti	Order number 5427PK25ESD 5427PK75ESD 5427PK75ESD ons ons ons Oboxes Order number
	Trough width mm 70 18 two-piece ES 36 partitions ESD Trough width	Order number 5427PU2ESD 5D troughs troughs	Trough width mm 45 18 three-piece 54 partitions ESD Trough width	Order number 5427PU3ESD ESD troughs troughs	Trough width mm 33 18 four-piece E 72 partitions ESD Trough width	Order number 5427PU4ESD SD troughs troughs	Min. height of drawer face mm 75 75 100 18 ESD boxes 18 large partition 36 small partition 36 small partition ESI Min. height of	Order number 5427PK25ESD 5427PK75ESD 5427PK75ESD ons ons ons Oboxes Order number

Custom configuration - instructions

			-		~~~~				
		69992					1		
	ESD	troughs	ESD	troughs	ESD	troughs	ESI	D boxes	
ZE 27 x 36D	Trough width mm	Order number	Trough width mm	Order number	Trough width mm	Order number	Min. height of drawer face mm	Order number	
	70	2736PU2ESD	45	2736PU3ESD	33	2736PU4ESD	75 75 100	2736PK25ESD 2736PK50ESD 2736PK75ESD	
	12 two-piece E 24 partitions	SD troughs	12 three-piece 36 partitions	ESD troughs	12 four-piece E 48 partitions	SD troughs	12 ESD boxes 12 large partiti 24 small partiti		
	The second se		1		1		The second se		
	ESD	troughs	ESD	troughs	ESD	troughs	ESI	D boxes	
ZL 19 x 27D	Trough width mm	Order number	Trough width mm	Order number	Trough width mm	Order number	Min. height of drawer face mm	Order number	
	70	1927PU2ESD	45	1927PU3ESD	33	1927PU4ESD	75 75 100	1927PK25ESD 1927PK50ESD 1927PK75ESD	
	6 two-piece E 12 partitions	SD troughs	6 three-piece 18 partitions	ESD troughs	6 four-piece E 24 partitions	SD troughs	6 ESD boxes 6 large partition 12 small partition		
		NAMES OF TAXABLE				Netter State		A CONTRACTOR OF THE OWNER OWNER OWNER OF THE OWNER	
	ESD troughs		ESD troughs			ESD troughs			
	ESD	troughs	ESD	troughs	ESD	troughs	ESI	D boxes	
ZP 36 x 19D	ESD Trough width mm	troughs Order number	ESD Trough width mm	troughs Order number	ESD Trough width mm	troughs Order number	ESI Min. height of drawer face mm	Order number	
ZP 36 x 19D	Trough width		Trough width		Trough width		Min. height of	Order number 3619PK25ESD 3619PK50ESD	
ZP 36 x 19D	Trough width mm	Order number 3619PU2ESD	Trough width mm	Order number 3619PU3ESD	Trough width mm	Order number 3619PU4ESD	Min. height of drawer face mm 75 75	Order number 3619PK25ESD 3619PK50ESD 3619PK75ESD	
ZP 36 x 19D	Trough width mm 70 8 two-piece E	Order number 3619PU2ESD	Trough width mm 45 8 three-piece	Order number 3619PU3ESD	Trough width mm 33 8 four-piece E	Order number 3619PU4ESD	Min. height of drawer face mm 75 75 100 8 ESD boxes 8 large partitie	Order number 3619PK25ESD 3619PK50ESD 3619PK75ESD	
ZP 36 x 19D	Trough width mm 70 8 two-piece E 16 partitions ESD	Order number 3619PU2ESD	Trough width mm 45 8 three-piece 24 partitions ESD	Order number 3619PU3ESD	Trough width mm 33 8 four-piece E 32 partitions ESD	Order number 3619PU4ESD	Min. height of drawer face mm 75 75 100 8 ESD boxes 8 large partiti 16 small partiti	Order number 3619PK25ESD 3619PK50ESD 3619PK75ESD	
	Trough width mm 70 8 two-piece E 16 partitions	Order number 3619PU2ESD SD troughs	Trough width mm 45 8 three-piece 24 partitions	Order number 3619PU3ESD ESD troughs	Trough width mm 33 8 four-piece E 32 partitions	Order number 3619PU4ESD SD troughs	Min. height of drawer face mm 75 75 100 8 ESD boxes 8 large partiti 16 small partiti 6 small partiti	Order number 3619PK25ESD 3619PK50ESD 3619PK75ESD 3619PK75ESD	
	Trough width mm 70 8 two-piece E 16 partitions ESD Trough width mm	Order number 3619PU2ESD SD troughs troughs Order number	Trough width mm 45 8 three-piece 24 partitions ESD Trough width mm	Order number 3619PU3ESD ESD troughs troughs Order number	Trough width mm 33 8 four-piece E 32 partitions ESD Trough width mm	Order number 3619PU4ESD SD troughs troughs Order number	Min. height of drawer face mm 75 75 100 8 ESD boxes 8 large partitit 16 small partitit 6 small partitit ESI Min. height of drawer face mm 75	Order number 3619PK25ESD 3619PK75ESD 3619PK75ESD ons ons Oboxes Order number 4519PK25ESD	
ZP 36 x 19D ZR 45 x 19D	Trough width mm 70 8 two-piece E 16 partitions ESD Trough width	Order number 3619PU2ESD SD troughs troughs	Trough width mm 45 8 three-piece 24 partitions ESD Trough width	Order number 3619PU3ESD ESD troughs troughs	Trough width mm 33 8 four-piece E 32 partitions ESD Trough width	Order number 3619PU4ESD SD troughs troughs	Min. height of drawer face mm 75 75 100 8 ESD boxes 8 large partiti 16 small partiti 6 small partiti	Order number 3619PK25ESD 3619PK50ESD 3619PK75ESD ons ons ons Oboxes	



35

Standard configuration

Drawer	sets -	- metal	partition
--------	--------	---------	-----------

				nie			12	
	Metal	partition	Metal	partition	Metal	partition		o-resistant pad
ZA 27 x 27D	Drawer front height mm	Order number	Drawer front height mm	Order number	Drawer front height mm	Order number	W x D mm	Order number
	75 100, 125 150 200, 250 300	272711 272712 272713 272714 272715	75 100, 125 150 200, 250 300	272721 272722 272723 272724 272725	75 100, 125 150 200, 250 300	272731 272732 272733 272734 272735	459 x 459	PG2727ESD
	2 pieces of smoo 1 piece of slotted		6 pieces of smoo 2 piece of slottee		8 pieces of smoo 3 piece of slotte			
		1	1			11	14	
	Metal	partition	Metal	partition	Metal	partition		o-resistant pad
ZB 36 x 36D	Drawer front height mm	Order number	Drawer front height mm	Order number	Drawer front height mm	Order number	W x D mm	Order number
	75 100, 125 150 200, 250 300	363611 363612 363613 363614 363615	75 100, 125 150 200, 250 300	363621 363622 363623 363624 363625	75 100, 125 150 200, 250 300	363631 363632 363633 363634 363635	612 x 612	PG3636ESD
	2 pieces of smoo 1 piece of slotted		6 pieces of smoo 2 piece of slottee		8 pieces of smoo 3 piece of slotte			
	Ĭ			1			ESD slin	o-resistant
		partition		partition		partition		pad
ZC 54 x 27D	Drawer front height mm 75 100, 125 150 200, 250 200	Order number 542711 542712 542713 542714	Drawer front height mm 75 100, 125 150 200, 250 300	Order number 542721 542722 542723 542724	Drawer front height mm 75 100, 125 150 200, 250	Order number 542731 542732 542733 542734	W x D mm 918 x 459	Order number PG5427ESD
	300 2 pieces of smoo 1 piece of slotted		6 pieces of smoo 2 piece of slotted		300 8 pieces of smoo 3 piece of slotte			
	I piece of slotter				s piece of slotter		1ª	
	1	1			1	a la ball		
	Metal	partition	Metal	partition	Metal	partition		o-resistant pad
ZD 36 x 27D	Metal Drawer front height mm 75 100, 125 150 200, 250 300	Order number 362711 362712 362713 362714 362715	Metal Drawer front height mm 75 100, 125 150 200, 250 300	partition Order number 362721 362722 362723 362724 362725	Metal Drawer front height mm 75 100, 125 150 200, 250 300	Dartition Order number 362731 362732 362733 362734 362735		

Custom configuration - instructions

Custom configuration

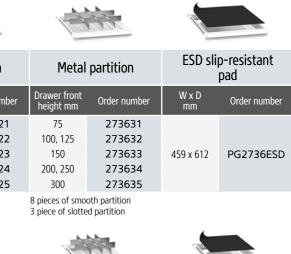
	Metal	partition	Metal	partition	Metal	partition		o-resistant pad
ZE 27 x 36D	Drawer front height mm	Order number	Drawer front height mm	Order number	Drawer front height mm	Order number	W x D mm	Order number
	75 100, 125 150 200, 250 300	273611 273612 273613 273614 273615	75 100, 125 150 200, 250 300	273621 273622 273623 273624 273625	75 100, 125 150 200, 250 300	273631 273632 273633 273634 273635	459 x 612	PG2736ESD
	2 pieces of smo 1 piece of slotte		6 pieces of smo 2 piece of slotte		8 pieces of smoo 3 piece of slotte			
	Ţ	1	1		T		1ª	
	Metal	partition	Metal	partition	Metal	partition		o-resistant pad
ZL 19 x 27D	Drawer front height mm	Order number	Drawer front height mm	Order number	Drawer front height mm	Order number	W x D mm	Order number
	75 100, 125 150 200, 250 300	192711 192712 192713 192714 192715	75 100, 125 150 200, 250 300	192721 192722 192723 192724 192725	75 100, 125 150 200, 250 300	192731 192732 192733 192734 192735	323 x 459	PG1927ESD
	2 pieces of smo 1 piece of slotte	oth partition	6 pieces of smo 2 piece of slotte	oth partition	8 pieces of smoo 3 piece of slotte	oth partition		
	1				1. 1		12	10
	Metal	partition	Metal	partition	Metal	partition		o-resistant pad
ZP 36 x 19D	Drawer front height mm	Order number	Drawer front height mm	Order number	Drawer front height mm	Order number	W x D mm	Order number
	75 100, 125 150 200, 250 300	361911 361912 361913 361914 361915	75 100, 125 150 200, 250 300	361921 361922 361923 361924 361925	75 100, 125 150 200, 250 300	361931 361932 361933 361934 361935	612 x 323	PG3619ESD
	2 pieces of smo 1 piece of slotte		6 pieces of smo 2 piece of slotte		8 pieces of smoo 3 piece of slotte			
	1	1	1		1 T	1 1	12	
	Metal	partition	Metal	partition	Metal	partition		p-resistant pad
ZR 45 x 19D	Drawer front height mm	Order number	Drawer front height mm	Order number	Drawer front height mm	Order number	W x D mm	Order number
	75 100, 125 150 200, 250 300	451911 451912 451913 451914 451915	75 100, 125 150 200, 250 300	451921 451922 451923 451924 451925	75 100, 125 150 200, 250 300	451931 451932 451933 451934 451935	765 x 323	PG4519ESD
	2 pieces of smo	oth partition	6 pieces of smo	oth partition	8 pieces of smoo	oth partition		

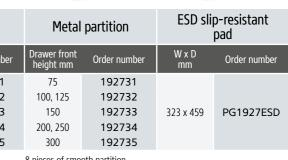
1 piece of slotted partition

Drawer partition material - plastic partition

2 piece of slotted partition















3 piece of slotted partition



Laarmannaan

.....

.....

.....

..... I.....

.....

● 1500, 2000, 2500 mm ₩>

â

ESD ERGO 400 workplace

These workbenches can be equipped with three types of feet of 400kg loading capacity (adjustable in steps by 15 mm, smoothly with a crank or electrically). The workbenches feature a robust frame for absolute rigidity, maximum loading capacity and stability of the workplace. The column extension enables hanging of perforated panels in three rows and a wide variety of interchangeable elements of the suspension system with an arm loading capacity of 30 or 10 kg. The antistatic worktop with conductive core is provided with an earthing terminal with protective resistance for connecting the band. Metal parts are treated with ESD paint; the individual units are provided with earthing points. Ergo 400 workplaces fulfil the requirements of the ČSN EN 61340-5-1 (IEC 61340-5-1:2016) standard; tiny plastic parts, such as lock bodies, handles, plugs and labels, are not ESD conductive.

extension

columns for up to 3 panels, optional supplementation with a lighting arm

hanging program

arms for ergo workplaces, tool and box holders, hooks of various sizes, magnetic strips and others



mobile frame

in three variants, for suspension of panels, shelves and minor accessories

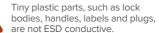
Reach zones

They differ depending on the physical disposition of the user. The variability of the ergonomic workplace and hanging programs ensures the most comfortable reach. 1st zone – working space for both hands 2nd zone – comfortable reach for both hands 3rd zone – easy handling of tools with one hand









are not ESD conductive.







Basic colour scheme

Unless a required colour is specified in the order, the colour scheme of RAL 7016 for the housing and RAL 1028 for the drawers (door) is used. The colour scheme can only be changed in the combination of RAL 7016 and RAL 1028.

Standard configuration



ESD workbench adjustable in steps with extension

Worktop	Order number	W mm	H mm	₩ kg	L kg
ESD lamination 38 mm	20ERGO5NESD	2000	770 - 1170	260	147

Feet adjustable in steps by 15 mm by means of screws, support frame under the worktop, work surface depth: 685 mm, column extension, 6 perforated panels, extension arm

Workbenches and accessories

 $\overline{}$

Worktop

ESD lamination 38 ESD lamination 38 ESD lamination 38 area depth: 685 mm

Worktop

ESD lamination 38 ESD lamination 38 ESD lamination 38

Worktop

ESD lamination 38 ESD lamination 38 ESD lamination 38 685 mm

H mm	Order number	Drawer composition	L kg		
390	ZA39-2ERGOESD	100E, 200E	34		
390	ZA39-3ERGOESD	100E, 100E, 100E	40		
390	ZA39-4ERGOESD	75E, 100E, 125E	40		
390	ZA39-5ERGOESD	75E, 75E, 150E	40		
Depth x width: 578 x 600 mm, the drawer cabinet cannot be located					



ESD workbench adjustable with a crank with extension

Worktop	Order number	W mm	H mm	kg	a kg
ESD lamination 38 mm	20ERGO11NESD	2000	790 - 1100	240	164

Feet smoothly adjustable with a crank, support frame under the worktop, work area depth: 685 mm, column extension, 6 perforated panels, extension arm; the design does not enable hanging of a drawer cabinet

ESD electrically adjustable ERGO workbench with extension

Worktop	Order number	W mm	H mm	kg	Langer and the second s
ESD lamination 38 mm	20ERGO17NESD	2000	770 - 1170	260	151

Electrically operated, smoothly adjustable feet, support frame under the worktop, work area depth: 685 mm, column extension, 6 perforated panels, extension arm







ESD workbench adjustable in steps

	Order number	W mm	H mm	₩ kg	L kg
3 mm	20ERGO4ESD	1500	770 - 1170	325	82,5
3 mm	20ERGO5ESD	2000	770 - 1170	300	100,0
8 mm	20ERGO6ESD	2500	770 - 1170	275	116,5

Feet adjustable in steps by 15 mm by means of screws, support frame under the worktop, work

ESD workbench adjustable with a crank

	Order number	W mm	H mm	₩ kg	Langer and the second s
s mm	20ERGO10ESD	1500	790 - 1100	300	99,5
8 mm	20ERGO11ESD	2000	790 - 1100	275	117,0
8 mm	20ERGO12ESD	2500	790 - 1100	250	133,5

Feet smoothly adjustable with a crank, support frame under the worktop, work area depth: 685 mm, the design does not enable hanging of a drawer cabinet

ESD electrically adjustable ERGO workbench

	Order number	W mm	H mm	₩ kg	a kg
3 mm	20ERGO16ESD	1500	770 - 1170	325	86,5
3 mm	20ERGO17ESD	2000	770 - 1170	300	104,0
3 mm	20ERGO18ESD	2500	770 - 1170	275	120,5

Electrically operated, smoothly adjustable feet, support frame under the worktop, work area depth:

ESD drawer cabinet 27 x 27D

under the crank-adjustable workbench


Tiny plastic parts, such as lock bodies, handles, labels and plugs, are not ESD conductive.

Suspension program













ESD column extension

W mm	Order number	Number of panels	kg	L kg
1500	20NS7EESD	3	120	14
2000	20NS8EESD	3	120	21
2500	20NS9EESD	3	120	22

The structures are supplied as a unit; the column height cannot be changed. The height above the work area is 1142 mm

ESD shelf

Order number	W x D mm	a kg
8NPO10-1ESD	206 x 1000	3,2
8NPO12-1ESD	206 x 1200	3,8
8NPO15-1ESD	206 x 1500	4,5
8NPO10-2ESD	370 x 1000	5,0
8NPO12-2ESD	370 x 1200	5,8
8NPO15-2ESD	370 x 1500	7,0
20NPO6EESD	206 x 600	2,0

ESD solid panel / perforated panel

Order number of solid panel	Order number of perforated panel	H x W mm	a kg
8NP10ESD	8NPP10ESD	380 x 1000	3,0
8NP12ESD	8NPP12ESD	380 x 1200	3,7
8NP15ESD	8NPP15ESD	380 x 1500	4,7
	8NPP10HESD	190 x 1000	1,7
	8NPP12HESD	190 x 1200	2,1
	8NPP15HESD	190 x 1500	2,6
	20NPP6EESD	380 x 600	2,0

ESD arm with Al profile

Order number	W mm	a kg	kg
8ALNR15ESD	1500	6,2	6
8ALNR20ESD	2000	7,2	6
8ALNR25ESD	2500	8,1	6

The arm can be supplemented with a pneumatic quick coupling, adjustable by 130 mm, 40 x 40 mm profile, delivered without columns



The arm with 10kg loading capacity can be fixed to columns at any height. Choose a suitable variant from the accessories below.



ESD arm 10 kg

Order number	₩ kg	L kg
20ERY1ESD	10	3



ESD fork with perforated panel

Order number kg 20ERY3ESD 5 The perforated panel can be located on both sides of the fork



Order number 20ERY4ESD

on both sides of the fork, box not included



Order number

20ERY6ESD

20ERY7ESD

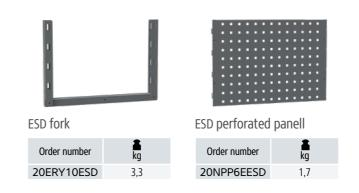
20ERY8ESD



4

for monitor and keyboard





43



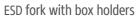


The arm with 30kg loading capacity can be fixed to columns at one height. Choose a suitable variant from the accessories below.

ESD arm 30 kg

Order number	kg 🖉	a kg
20ERY2ESD	30	4









ESD fork with tilting shelf

Order number	a kg
20ERY5ESD	7





ESD shelf

Order number	a kg
20NPO6EESD	2



ESD tilting shelf

Order number	a kg
20ERY52ESD	3,5



20YV4ESD 0,4 Only applicable to perforated panel

● 1500, 2000, 2500 mm W>

 $\hat{\mathbf{B}}$

ESD ERGO 240 workplace

These height-adjustable workbenches with 240 kg loading capacity of the feet are an economically a more acceptable variant of electrically adjustable ESD workbenches. The workbenches feature a robust frame for absolute rigidity, maximum loading capacity and stability of the workplace. The column extension enables suspension of three rows of perforated panels and a wide variety of interchangeable elements of the suspension program with an arm loading capacity of 10 kg. In this case, the feet are not treated with ESD paint; therefore, they are suitable for assembly of the EPA workplace in variant 1 (see page 9). The other metal parts are treated with ESD paint; the individual units are equipped with earthing points. The antistatic worktop with conductive core is provided with an earthing terminal with protective resistance for connecting the band. Ergo 240 workplaces fulfil the requirements of the ČSN EN 61340-5-1 (IEC 61340-5-1:2016) standard; tiny plastic parts, such as lock bodies, handles, plugs and labels, are not ESD conductive.



Standard configuration



Worktop

ESD lamination 38



Workbenches and accessories

1000 m 11

Worktop

ESD lamination 38 ESD lamination 38 ESD lamination 38



ESD ERGO 400 workplace

ESD ERGO accessories



ESD electrically adjustable ERGO workbench with extension

	Order number	W mm	H mm	kg	L kg
8 mm	20ERGO23NESD	2000	660 - 1100	130	133
	and the second second second second				

Electrically operated smoothly adjustable feet, support frame under the worktop, work area depth: 685 mm, column extension, 4 perforated panels, extension arm

Workbench feet are not ESD conductive

ESD electrically adjustable ERGO workbench

	Order number	W mm	H mm	kg	a kg
3 mm	20ERGO22ESD	1500	660 - 1100	190	73,5
3 mm	20ERGO23ESD	2000	660 - 1100	175	89,0
3 mm	20ERGO24ESD	2500	660 - 1100	160	104,0

Electrically operated smoothly adjustable feet, support frame under the worktop, work area depth: 685 mm; the design does not enable hanging of a drawer cabinet




ESD column extension

W mm	Order number	Number of panels	kg	L kg
1500	20NS10EESD	2	60	12,5
2000	20NS11EESD	2	60	18,0
2500	20NS12EESD	2	60	19,0

The structures are supplied as a unit; the column height cannot be changed. The height above the work area is 1142 mm

ESD workbenches

ESD ergonomic workplaces





ESD shelf

Order number	D x W mm	a kg
8NPO10-1ESD	206 x 1000	3,2
8NPO12-1ESD	206 x 1200	3,8
8NPO15-1ESD	206 x 1500	4,5
8NPO10-2ESD	370 x 1000	5,0
8NPO12-2ESD	370 x 1200	5,8
8NPO15-2ESD	370 x 1500	7,0
20NPO6EESD	206 x 600	2,0

ESD solid panel / perforated panel

Order number of solid panel	Order number of perforated panel	H x W mm	a kg
8NP10ESD	8NPP10ESD	380 x 1000	3,0
8NP12ESD	8NPP12ESD	380 x 1200	3,7
8NP15ESD	8NPP15ESD	380 x 1500	4,7
	8NPP10HESD	190 x 1000	1,7
	8NPP12HESD	190 x 1200	2,1
	8NPP15HESD	190 x 1500	2,6
	20NPP6EESD	380 x 600	2,0

ESD arm with Al profile

Order number	W mm	kg	kg
8ALNR15ESD	1500	6	6,2
8ALNR20ESD	2000	6	7,2
8ALNR25ESD	2500	6	8,1

The arm can be supplemented with a pneumatic quick coupling. Adjustable by 130 mm, 40 x 40 mm profile, delivered without columns



Tiny plastic parts, such as lock bodies, handles, labels and plugs, are not ESD conductive.




47

Basic colour scheme

Unless a required colour is specified in the order, the colour scheme of RAL 7016 for the housing and RAL 1028 for the drawers (door) is used. The colour scheme can only be changed in the combination of RAL 7016 and RAL 1028.







The arm with 10kg loading capacity can be fixed to columns at any height. Choose a suitable



variant from the accessories below.





ESD fork with perforated panel

Order number kg 20ERY3ESD 5 The perforated panel can be located on both sides of the fork



ESD fork with box holders

Order number 20ERY4ESD

The perforated panel can be located on both sides of the fork, box not included



ESD monitor and keyboard holder

Order number	Holder design	
20ERY6ESD	for monitor	
20ERY7ESD	for keyboard	
20ERY8ESD	for monitor and keyboard	

Order number
20ERY9ESD

ESD fixed shelf



i kg 1

4

3

kg

1,7

20NPP6EESD



3,3

20ERY10ESD





The ERGO 240 workbench extension does not enable location of a suspension holder with 30kg loading capacity.







ESD fork with tilting shelf

Order number	a kg
20ERY5ESD	7





ESD shelf

Order number	a kg
20NPO6EESD	2



ESD tilting shelf

Order number	a kg
20ERY52ESD	3,5



Only applicable to perforated panel

ESD ERGO Accessories





ESD ERGO1 mobile frame

Order number	W x D x H mm	kg	₩ kg
20MRERGO1ESD	1080 x 840 x 1926	56	280

1 lower shelf, 2 fixed ESD castors 100 mm, 2 swivel ESD castors 100 mm with brake

ESD mobile frame handle

Order number	20MRERG01MESD

ESD solid panel / perforated panel

Order number of solid panel	Order number of perforated panel	H xW mm	a kg
8NP10ESD	8NPP10ESD	380 x 1000	3,0
	8NPP10HESD	190 x 1000	1,7

ESD shelf

Order number	D x W mm	a kg
8NPO10-1ESD	206 x 1000	3,2
8NPO10-2ESD	370 x 1000	5,0



ESD ERGO2 mobile frame

Order number	W x D x H mm	kg	L kg
20MRERGO2ESD	840 x 1080 x 1926	280	57

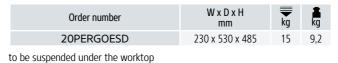
1 tilting shelf, 2 ESD castors KN 100 mm, 2 ESD castors KNOB 100 mm; with regard to the castors' loading capacity, we recommend that no more than 3 shelves are placed on the frame



ESD ERGO2 tilting shelf

Order number	W x D	₩	a
	mm	kg	kg
20MRERGO2PESD	706 x 1053	50	15

ESD PC shelf





Tiny plastic parts, such as lock bodies, handles, labels and plugs, are not ESD conductive.



The ergonomic workbenches can be connected with a corner module. The workbenches between which the corner module is placed must be of the same type; it cannot be placed between crank-controlled workbenches.

ESD corner module

		_
Order number	kg	Langer Alexandre
20RERGOESD	50	20



49





ESD ERGO3 mobile frame

Order number	W x D x H mm	kg	a kg
20MRERGO3ESD	1170 x 1080 x 1926	280	68

1 tilting shelf, 2 ESD castors KN 100 mm, 2 ESD castors KNOB 100 mm; with regard to the castors' loading capacity, we recommend that no more than 3 shelves are placed on the frame



ESD ERGO3 tilting shelf

Order number	W x D mm	kg	a kg
20MRERGO3PESD	1033 x 1053	50	20,5



ESD workbenches


ESD ergonomic workplaces

Tiny plastic parts, such as lock odies, handles, labels and plugs, are not ESD conductive.

Hanging program



For stable storage of big spanners, the holders can be fastened at a greater distance.





ESD horizontal spanner holder WxDxH Order number mm YPL1ESD 144 x 200 x 40

Flat hook

Order number

YJ1

YJ2

D

mm

20

50

WxD

mm

45 x 35

45 x 90

Delivered in pairs

WxD

mm

25 x 35

25 x 100

Loop hook

Order number

YD1

YD2

Round hook

Order number

YR1

YR2

YR3

YR4

Magnet

C hook

Order number

YG1

Order number

YE1



To store a larger quantity of small spanners, the holder can be divided into two separate ones.

	Simple square hook		
D mm	Order number	D mm	
60	YB1	25 + 35	
100	YB2	15 + 70	

Simple hook

Order number

YA1

YA2

YA3

D

mm

15

90

140

	Straight hook	
Diameter mm	Order number	
40	YBA1	
60	YBA2	
80	YBA3	
100	YBA4	

	50
YBA3	90
YBA4	140
Double square hook	

		1
ber	Diameter mm	Order number
	30	YC1
		YC2
		YC3
		YC4
		YC5
ber	W x D mm	
	45 + 25	

Plastic box hol	der
Order number	
YV1ESD	
YV2ESD	
YV3LESD	
YV3PESD	
20YV4ESD	
The YV3 type is in	tende

Plastic box holder	
--------------------	--

Order number	W mm	
YV1ESD	590	
YV2ESD	100	
YV3LESD	410	
YV3PESD	410	
20YV4ESD	550	
The YV3 type is intended for the SK cabinets		

 1.1	

ESD holder of 1/4" socket heads

0

Order number

YX1ESD

YX2ESD

ESD magnetic strip

Order number

YSM1ESD

Order number

YAL1ESD

YAL2ESD YAL3ESD

W mm
342

ESD screwdriver holder

W

mm

228

340

W

mm

415

W

mm

910

1900

2400



ESD holder of 1/2" socket heads

Order number	
YK1ESD	



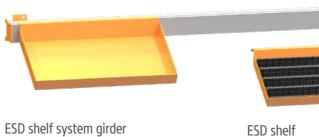
ESD punch holder

Order number YL1ESD



ESD bow support

Order number YM1ESD



Order number

YALK1ESD

The POLAK plastic partition mate-rial can be placed in the shelf, see page 31-32, the shelf is delivered without the partition material

51

The girder is supplied without a shelf













WхD mm





WxD mm 307 x 152



ESD box

Order number	W x D x H mm
YQ1ESD	342 x 19 x 163



ESD allen wrench holder

Order number	W mm
YN1ESD	190



ESD spanner holder vertical


Order number	W mm
YZ1ESD	609




ESD hanging shelf

Order number	W x D x H mm
8YF1ESD	380 x 110 x 100

Elektro accessories





Electric strips



All-aluminium certified electric strips, bearing element of the POLAK workshop furniture accessories. Sturdy structure, removable front cover for easy maintenance and elegant design. Safety of the user and electrical equipment is ensured by protecting elements. For more versatile utilization, we have equipped the electric strips with a pneumatic quick coupling. Thanks to that, they can be used in many applications and combinations with the other workshop furniture products. They are delivered with the F-type electric drawers used, for instance, in Germany, or the E-type drawers for the Czech Republic. The jacket of the electric strips is made of anodized aluminium, the properties of which fulfil the requirements of the ČSN EN 61340-5-1 (IEC 61340-5-1:2016) standard; the other components are not ESD conductive.



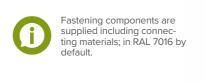




ESD Fixed to the worktop and workbench foot

Order number EKU1ESD provided with ESD paint RAL 7016

ESD Fastening between columns Order number EKU3ESD provided with ESD paint RAL 7016





Order number



Electric strip K1 36D

Type sockets	Order number	W x D x H mm	L kg
E (CZ)	EK136	657 x 123 x 66	3,0
F (DE)	EK136F	657 x 123 x 66	3,0

3x socket 230V/10A, 1x switch 230V/10A, circuit - earth leakage breaker 230V/10A, pneumatic quick coupling 1/4", delivered without a supply cable (230V/max 16A) and pneumatic hose



Electric strip K2 36D

Type sockets	Order number	W x D x H mm	L kg
E (CZ)	EK236	657 x 123 x 66	3,1
F (DE)	EK236F	657 x 123 x 66	3,1

3x socket 230V/10A, 1x switch 230V/10A, data socket RJ45, circuit earth leakage breaker 230V/10A, pneumatic quick coupling 1/4", delivered without a supply cable (230V/max 16A), data cabel and pneumatic hose



Electric strip EN V1

Type sockets	Order number without pneumatic quick coupling	Order number with pneumatic quick coupling	W x D x H mm	Langer (1997) kg
E (CZ)	EN11	EN11P	934 x 123 x 66	4,1
E (CZ)	EN12	EN12P	1114 x 123 x 66	4,7
E (CZ)	EN13	EN13P	1414 x 123 x 66	5,6
F (DE)	EN11F	EN11FP	934 x 123 x 66	4,1
F (DE)	EN12F	EN12FP	1114 x 123 x 66	4,7
F (DE)	EN13F	EN13FP	1414 x 123 x 66	5,6

5x sockets 230V/16A, 3x circuit breakers 230V/16A, pneumatic quick coupling 1/4", delivered without a supply cable (400V/max 20A) and pneumatic hose



Electric strip ZS 27D

Type sockets	Order number	Order number with installation	W x D x H mm	a kg
E (CZ)	EZS27	EZS27M	504 x 123 x 66	2,6
F (DE)	EZS27F	EZS27FM	504 x 123 x 66	2,6

3x sockets 230V/16A, 3x circuit breakers 230V/16A, pneumatic quick coupling 1/4", delivered including the drawer cabinet holder, without a supply cable (400V/max. 20Å) and pneumatic hose



Electric strip ZS 45D

Type sockets	Order number	Order number with installation	W x D x H mm	a kg
E (CZ)	EZS45	EZS45M	810 x 123 x 66	3,7
F (DE)	EZS45F	EZS45FM	810 x 123 x 66	3,7

4x sockets 230V/16A, 3x circuit breakers 230V/16A, pneumatic quick coupling 1/4", delivered including the drawer cabinet holder, without a supply cable (400V/max. 20A) and pneumatic hose



Socket type E



Socket type F

Catalog designation E (CZ) so-called French type, used in the Czech Republic and other countries

Catalog designation F (DE) so-called Germany type, used in Germany and other countries

	lectri		tring	
_	ecu	L S		-

```
Lighting
```





Electric strip EN V3

Type sockets	Order number without pneumatic quick coupling	Order number with pneumatic quick coupling	W x D x H mm	L kg
E (CZ)	EN31	EN31P	934 x 123 x 66	4,9
E (CZ)	EN32	EN32P	1114 x 123 x 66	5,5
E (CZ)	EN33	EN33P	1414 x 123 x 66	6,5
F (DE)	EN31F	EN31FP	934 x 123 x 66	4,9
F (DE)	EN32F	EN32FP	1114 x 123 x 66	5,5
F (DE)	EN33F	EN33FP	1414 x 123 x 66	6,5

3x sockets 230V/16A, 3x circuit breakers 230V/16A, pneumatic quick coupling 1/4", stop button 230V, 1x sockets 400V/16A, 1x circuit breakers 230V/6A, cut-off voltage release 230V, delivered without a supply cable (400V/max 20A) and pneumatic hose



Electric strip ZS 36D

Type sockets	Order number	Order number with installation	W x D x H mm	a kg
E (CZ)	EZS36	EZS36M	657 x 123 x 66	3,1
F (DE)	EZS36F	EZS36FM	657 x 123 x 66	3,1

3x sockets 230V/16A, 3x circuit breakers 230V/16A, pneumatic quick coupling 1/4", delivered including the drawer cabinet holder, without a supply cable (400V/max. 20A) and pneumatic hose

and the owner where the
_

ESD Electric strip frame

Order number	W mm	a kg
8NPR10ESD	1000	1,0
8NPR12ESD	1200	1,5
8NPR15ESD	1500	1,9

Covering of the gap around the electric strip in the workbench extensions.



ESD workshop cabinets









Socket type F

Socket type E Catalog designation E (CZ) so-called French type, used in the Czech Republic and other countries

Catalog designation F (DE) so-called Germany type, used in Germany and other countries



Extension supply ZS 27D

Type sockets	Order number	Order number with installation	W x D x H mm	a kg
E (CZ)	PPZS27	PPZS27M	504 x 73 x 34	1,2
F (DE)	PPZS27F	PPZS27FM	504 x 73 x 34	1,2

3x socket 230V/16A, 1x switch 230V/16A, supply cable 3 m with an outlet at the back of the profile, delivered including a holder into the drawer cabinet, plug for connection



Extension supply ZS 36D

Type sockets	Order number	Order number with installation	W x D x H mm	L kg
E (CZ)	PPZS36	PPZS36M	657 x 73 x 34	1,4
F (DE)	PPZS36F	PPZS36FM	657 x 73 x 34	1,4

3x sockets 230V/16A, 1x switch 230V/16A, supply cable 3 m with an outlet at the back of the profile, delivered including a holder into the drawer cabinet, plug for connection

Certified extension supplies in the trade and industry design. The slim all-aluminium body features a simple, yet sturdy structure. On the back, the body is provided with grooves for various types of fixing. Within the electrification of your workshop, it is a minor, but important element. Delivered with the F-type sockets used, for instance, in Germany, or the E-type sockets for the Czech Republic. The jackets of the extension supplies are made of anodized aluminium, the properties of which fulfil the requirements of the ČSN EN 61340-5-1 (IEC 61340-5-1:2016) standard; the other components are not ESD conductive.





Fastening components of Extension supplies



provided with ESD paint RAL 7016

Order number

Magnetic fastening EKU2



Extension supply ZS 45D

Type sockets	Order number	Order number with installation	W x D x H mm	a kg
E (CZ)	PPZS45	PPZS45M	810 x 73 x 34	1,7
F (DE)	PPZS45F	PPZS45FM	810 x 73 x 34	1,7

4x sockets 230V/16A, 1x switch 230V/16A, supply cable 3 m with an outlet at the back of the profile, delivered including a holder into the drawer cabinet, plug for connection





Extension supply 250 mm

Type sockets	Order number	W x D x H mm	Lang Kg
E (CZ)	PP250	250 x 73 x 34	0,8
F (DE)	PP250F	250 x 73 x 34	0,8

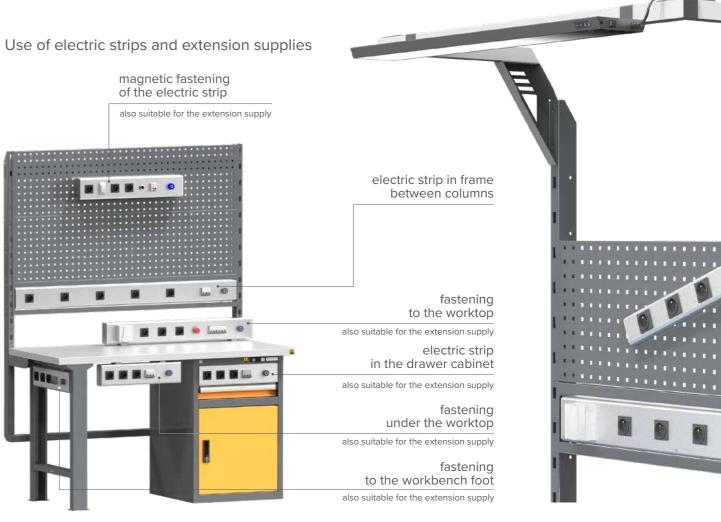
3x socket 230V/16A, 1x switch 230V/16A, supply cable 3 m with an outlet on the side part of the profile



Extension supply 400 mm

Type sockets	Order number	W x D x H mm	a kg
E (CZ)	PP400	400 x 73 x 34	1,1
F (DE)	PP400F	400 x 73 x 34	1,1

5x socket 230V/16A, 1x switch 230V/16A, supply cable 3 m with an outlet on the side part of the profile







Extension supply 700 mm

Type sockets	Order number	W x D x H mm	a kg
E (CZ)	PP700	700 x 73 x 34	1,7
F (DE)	PP700F	700 x 73 x 34	1,7

9x socket 230V/16A, 1x switch 230V/16A, supply cable 3 m with an outlet on the side part of the profile



Extension supply 700 mm can be used, for instance, as a charging station for accumulators in SK or UK type cabinets, in which the simple magnetic fastening fits perfectly.

ESD workshop cabinets

Lighting

The POLAK company has invested in the development of its own lighting and the present trend - maximum energy saving at the maximum output. The original aluminium lighting body, original electronics, LED technology, quality workmanship – all that characterizes the SLIMp lighting bodies manufactured by the POLAK company. They combine an elegant slim design with excellent output parameters. The lighting body is made of anodized aluminium, the properties of which fulfil the requirements of the ČSN EN 61340-5-1 (IEC 61340-5-1:2016) standard; the other components are not ESD conductive.

SLIMp technical description

anodized all-aluminium body with multifunctional longitudinal grooves, power supply 230V / 50Hz, power consumption 58 W and 17 W mechanical switch, electrical connecting cable of 3 m length LED diodes LG Innotek, micro-prism diffuser – low UGR light colour – chromaticity temperature 4000 K capacitive control of buttons



Light electronics function

0

The plus and minus buttons are used to regulate luminous flux within the range of 30-80%.

Button A - automatic regulation for stepless control of preset light conditions in the workplace depending on the ambient light conditions.

Button B - maximum 100 % light output; after 5 minutes, returns to the original value (80 % output).

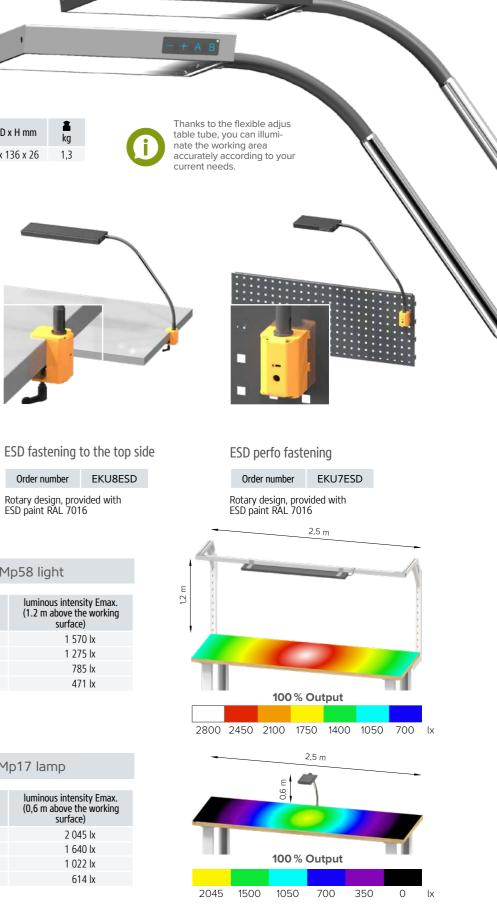




Order number for natural anodized	Order number for black anodized	W x D x H mm	Langer and the second s		
SLIMp17	SLIMp17B	200 x 136 x 26	1,3		
Flexible tube length: 600 mm,					

the lamp is delivered without fixing components





Fastening to th	ne top
Order number	EKU6
Rotary design	

Technical data of the SLIMp58 light

Output	luminous flux	power consumption	luminous intensity Ema (1.2 m above the workir surface)
100%	6 000 lm	51 W	1 570 lx
80%	4 800 lm	41 W	1 275 lx
50%	2 990 lm	26 W	785 lx
30%	2 000 lm	15 W	471 lx

Technical data of the SLIMp17 lamp

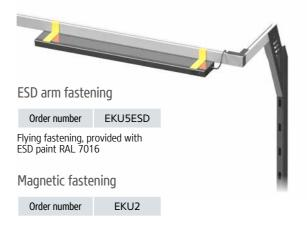
Output	luminous flux	power consumption	luminous intensity Emax (0,6 m above the workin surface)
100%	1 625 lm	18 W	2 045 lx
80%	1 360 lm	14 W	1 640 lx
50%	820 lm	9 W	1 022 lx
30%	542 lm	5 W	614 lx



Order number for natural anodized	Order number for black anodized	W x D x H mm	Lang Kg
SLIMp58	SLIMp58B	1000 x 136 x 26	2,4
SLIMp30	SLIMp30B	600 x 136 x 26	2,0

LED light fastening






F Cc





Workshop cabinets





ESD workshop cabinets

The POLAK antistatic cabinet offers a well-arranged layout of the material being processed and tools. In the antistatic version, these cabinets are offered in two structural designs. The robust and bigger SK cabinets enable the installation of drawers and are used for the storage of bigger objects. The lighter UK version of cabinets is primarily used for the storage of smaller material or as storage of ESD plastic boxes. Metal parts of cabinets are provided with ESD paint and earthing points. Tiny plastic parts, such as lock bodies, handles, plugs and labels, are not ESD conductive. The cabinets fulfil the requirements of the ČSN EN 61340-5-1 (IEC 61340-5-1:2016) standard.



Basic colour scheme Unless a required colour is specified in the order, the colour scheme of RAL 7016 for the housing and RAL 1028 for the drawers (door) is used. The colour scheme can only be changed in the combination of RAL 7016 and RAL 1028.

Standard configuration

Width 1044 mm







workshop cabinet door selection between solid door and glass door made from shatter-proof hardened glass



(3 tiny plastic parts, such as lock bodies, handles, plugs and labels, are not ESD conductive



provided with ESD paint, loading capacity: 100 kg, height adjustable

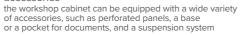


6

(2

drawer size 54 x 27 D in several heights, loading capacity: 70 kg

accessories







Width 950 mm









Height 1950 mm, depth 625 mm

Door	Order number	kg	L kg
solid	SK1-001ESD	600	96
glass	SK1-001SESD	600	98

4 ESD painted shelves, loading capacity: 100 kg, shatter-proof hardened glass

Height 1950 mm, depth 625 mm

Door	Order number	kg	a kg
solid	SK1-002ESD	600	119
glass	SK1-002SESD	600	122

4 ESD painted shelves, loading capacity: 100 kg,

2 drawers 100E, shatter-proof hardened glass

Height 1950 mm, depth 400 mm

Door	Order number	a kg	kg
solid	UK1-001ESD	400	71
glass	UK1-001SESD	400	75

1 ESD painted shelf, loading capacity: 100 kg, shatter-proof hardened glass

Standard configuration

Width 950 mm

-

1 - ESD ergonomic workplaces

Custom configuration

How to assemble your own workshop cabinet configuration

- Select the size of workshop cabinet housing.
- Select the door type solid or glass.
- Select equipment of the workshop cabinet.

1 Workshop cabinet housings

Select a suitable size of workshop cabinet housing. Within the ESD program, we offer 3 housing variants, all of them 1950mm in height, and 2 door options - solid and glass.

Workshop cabinet housings:

Typ SK1

Typ UK1 Width 950 mm, depth 400 mm






(2) Workshop furniture equipment

Select suitable equipment for each housing size.

Workshop cabinets of the SK1 type can be equipped with a solid or glass door, drawers with partial extension, shelves, base, perforated panels on the rear wall, side walls and a door with a pocket for documents.

Workshop cabinets of the UK1 type can be equipped with a solid or glass door, shelves, base and ESD plastic boxes.

Workshop cabinets of the UK2 type can be equipped with a solid or glass door, shelves, base and ESD plastic boxes.





pocket for documents perforated panel

3 Drawer partition and plastic boxes





Drawer partition - boxes Manufactured in a ground plan size of 153 x 153 mm and three heights from antistatic ABS (dissipative).

Drawer partition - troughs Manufactured in a ground plan size of153 x 153 mm and three heights from antistatic ABS (dissipative).



For suitable metal partitions of drawers, see page 35, series for drawers ZC 54 x 27D.



Width 700 mm





Height 1950 mm, depth 400 mm

Door	Order number	₽ kg	kg
solid	UK1-B11ESD	110	400
alass	UK1-B11SESD	114	400

9 ESD painted shelves, loading capacity: 100 kg, 40 boxes 200 x 350 x 150 mm made from antistatic ABS, shatter-proof hardened glass

Height 1950 mm, depth 400 mm

Door	Order number	L kg	kg
solid	UK1-B21ESD	107	400
glass	UK1-B21SESD	111	400

9 ESD painted shelves, loading capacity: 100 kg, 24 boxes 200 x 350 x 150 mm made from antistatic ABS, 20 boxes 145 x 235 x 125 mm made from antistatic ABS, shatter-proof hardened glass

Height 1950 mm, depth 400 mm

Door	Order number	₩ kg	a kg					
solid	UK2-B11ESD	100	84					
10 ESD painted shelves, loading capacity: 100 kg, 44 boxes 145 x 235 x 125 mm made from antistatic ABS								

Height 1950 mm, depth 400 mm

Door	Order number	₩ kg	Langer and the second s						
solid	UK2-B21ESD	400	89						
12 ESD painted shelves, loading capacity: 100 kg, 32 boxes 145 x 235 x 125 mm made from antistatic ABS; 30 boxes 100 x 175 x 75 mm made from antistatic ABS									





- Select accessories.
- Select drawer partition or plastic boxes.



Width 700 mm, depth 400 mm

Typ UK2



shelf

base



Plastic boxes Manufactured in 5 sizes from antistatic PP (dissipative).

1

FCD workshap

			-		1000									
	ESD shelf		E	SD base	ESD pocket for documents				ESD pane	perforated el for door	ESD panel	perforated for side wall	ESD panel	perforated for rear wall
Width mm	Depth mm	Order number	Height mm	Order number	Width mm	Order number	Width mm	Order number	Width mm	Order number	Width mm	Order number		
1010	570	SK1-007PESD	100	SK1-SOESD	350	SK1-P4ESD	350	SK1-P1ESD	528	SK1-P2ESD	1032	SK1-P3ESD		

ESD plastic boxes





 Order number
 W x D x H

 456142
 300 x 500 x 200

Order number 456132



 Order number
 W x D x H

 456122
 145 x 235 x 125

Order number 456107

SK1 Width Depth Door Order number A C Order number Order number Order number Order number Order number Uter Noter Note Noter N	dar numbar
	rder number
75 50 ZCE75ESD	
solid SK1-100ESD 100 75 ZCE100ESD 75 5427PK25ESD 70 54	5427PU2ESD
125 75 ZCE125ESD	
1044 625 150 125 ZCE150ESD 75 5427PK50ESD 45 54	27PU3ESD
200 175 ZCE200ESD	5427PU4ESD
glass SK1-100SESD 250 175 ZCE250ESD 100 5427PK75ESD 33 54	
300 275 ZCE300ESD	

		ESD workshop cabinet housing					ESD s	shelf	E	SD base		
	UK1 height 1950 mm	Width mm	Depth mm	Door	Order number	Width mm	Depth mm	Order number	Height mm	Order number		
				950	400	solid	UK1-100ESD	015	367	UK1-1PESD	100	UK1-SOESD
		950	400	glass	UK1-100SESD	915	367	UKT-TPESD	100	UK1-30E3D		

		ESD cabir	worksl net hou	nop sing		ESD s	shelf	E	SD base
UK2 height 1950 mm	Width mm	Depth mm	Door	Order number	Width mm	Depth mm	Order number	Height mm	Order number
	700	400	solid	UK2-100ESD	665	367	UK2-1PESD	100	UK2-SOESD





W x D x H 200 x 350 x 150



W x D x H 100 x 175 x 75

Plastic boxes are manufactured from antistatic plastic. They are designed with semiconductor properties, fulfilling the requirements for antistatic workplaces. The box bottom is adapted for easier grasping of tiny objects. The boxes are equipped with a peripheral tightening rim for higher strength, a large embedded handle with an area for a description label and rear suspension strip.



Order number 456102

W x D x H 100 x 100 x 60



POLAK CZ s.r.o.

569 12 Opatov 348 Czech Republic info@polakcz.cz www.polakcz.cz

© copyright POLAK CZ 2020

🛱 electronic catalog on www.polakcz.cz

creation, design ————	—— polak cz
design, corrections —	—— ameo svitavy
print	—— h.r.g. litomyšl

This catalogue contains technical data valid as of the date of its publication; these can change during its validity owing to continuous development. For current information, see www.polakcz.cz and www.smfu.eu. Terms of trade at www.polakcz.cz.

The publisher bears no responsibility for deviations of printed colours from reality; these minor deviations are caused by the printing process. The colour scheme of the illustrative pictures and photos constitutes no responsibility of the manufacturer to supply them in this design.

This catalogue is part of the POLAK CZ catalogue family.







overview 2020

workshop furniture news 2020 2018/1





lukáš



zuzka



рера